TAXONOMICAL NOTES ON EURO-SIBERIAN FRESHWATER MOLLUSCS*: 2. REDESCRIPTION OF *PLANORBIS* (*GYRAULUS*) *STROEMI* WESTERLUND, 1881 (MOLLUSCA: GASTROPODA: PLANORBIDAE)

Peter Glöer¹ & Maxim V. Vinarski²

¹ Schulstraße 3, D-25491 Hetlingen, Germany.

² Museum of Siberian Aquatic Molluscs, Omsk State Pedagogical University Naberezhnaya Tukhachevskogo 14, 644099 Omsk. Russia.

This paper is dedicated to the memory of Dr. Alexander Kafanov, promiment Russian malacologist and zoogeographer, who died in April 2007.

Abstract Gyraulus stroemi Westerlund, 1881 is a species distinct from G. acronicus (A. Férussac, 1807). It was, however, overlooked by the W-European malacologists for a long time. In this paper the shells as well as the anatomy have been studied thoroughly (including syntypes of Planorbis stroemi) and compared with morphological and anatomical features of G. acronicus. By means of scanning of museum collections and the literature, a distribution map was constructed which reveals that G. stroemi is a species that lives predominantly in the Artic and Subarctic.

INTRODUCTION

When Westerlund (1885: 75-85) wrote his "Fauna of the Palaearctic Region" he recognised many Gyraulus spp. which live in the Arctic and Subarctic (the latter region is defined here as a territory between 60° N and the Arctic Circle of the continental region of Eurasia). These Gyraulus spp. were lumped together in the following period by many authors. Hubendick (1947: 449-454) only mentioned G. albus (O.F. Müller, 1774), G. laevis (Alder, 1838), and G. acronicus (A. Férussac, 1807) from Sweden, if we exclude the smaller ones G. riparius (Westerlund, 1865) and G. crista (Linnaeus, 1758). In addition, Gyraulus rossmaessleri (Auerswald, 1851) also lives in parts of N-Europe and Siberia (Vinarski et al. 2006), the species definition of which was pointed out by Meier-Brook (1964). These are the indigenous species accepted today for N-Europe (Killeen 1992, Kerney 1999, Meier-Brook 1983, Glöer 2002, Falkner et al. 2001, Glöer & Meier-Brook 2003, Anderson 2005, Bank 2007) by W-European authors.

In the recent Russian literature 12 additional species, which live in the arctic and subarctic region (regarding Prozorova & Starobogatov 1997) are recognised: *Gyraulus*[‡] *stroemi* (Westerlund, 1881), *G. draparnaudi* (Sheppard, 1823), *G.*

Contact author : gloeer@malaco.de

thermochukchensis (Prozorova & Starobogatov, 1997), G. kamtschaticus (Westerlund, 1897), G. centrifugus (Westerlund, 1897), G. infraliratus (Westerlund, 1876), G. infirmus (Mori, 1938), G. borealis (Lovén, 1875), G. substroemi (Starobogatov & Budnikova, 1976), G. sibiricus (Dunker, 1848), G. chereshnevi (Prozorova & Starobogatov, 1997), and G. kussakini (Prozorova & Starobogatov, 1997).

When Meier-Brook (1983) discussed the taxonomic status of many *Gyraulus* species, he did not take *Gyraulus stroemi* into consideration, and the CLECOM comission (Falkner *et al.* 2001), overlooked this species, too.

This paper is intended to redescribe *Gyraulus stroemi*, which is distinct from *G. acronicus* and other *Gyraulus* spp. known so far in W-Europe. In addition we provide a distribution map of *G. stroemi* based on all findings of the species known to us from the literature and the museum collections that are available to us.

^{*} The first part of the serial has been published in *Ruthenica* (Moscow), vol. 17(1-2) 55-63, 2007.

[‡] In the Russian literature the genus name *Gyraulus* is mentioned as a subgenus of *Anisus*. The problem of subgrouping will not be discussed here, so we use only the genus name *Gyraulus* in this paper for the sake of uniformity.

718 P GLÖER & MV VINARSKI



Fig. 1 Syntype of *Planorbis stroemi* Westerlund, 1881.

MATERIAL AND METHODS

The syntypes of *Gyraulus stroemi* from the Natural History Museum in Göteborg were borrowed. In addition, we compared these species with materials from the collections of the authors and the Museum of Siberian Aquatic Molluscs, Omsk.

The snails of the authors' collections were preserved in 75% ethanol. The dissections and measurements of the genital organs and the shells were carried out using a Zeiss stereo microscope with an eyepiece micrometer; the photographs were made with a Leica R8 digital camera system.

RESULTS

The species *Planorbis stroemi* was described by Westerlund (1881: 63) from Scandinavia and Siberia (terra typica is very wide and includes Norway, Finland, and Siberia).

In the last century Gyraulus stroemi was mentioned by W-European authors as a form of G. gredleri (Gredler, 1859) (= G. acronicus, see Meier-Brook 1983: 45) by Geyer (1927: 148), Ehrmann (1933: 171), Schlesch (1942: 327), and Krausp (1934: 288). Only geologists like Menzel (1910: 258) accepted G. stroemi as a good species, characteristic of the arctic and subarctic climate. In Russian literature the first record of *G. stroemi* was that of Zhadin (1933: 191) as a variety of G. gredleri. Subsequently, Starobogatov & Streletzkaja (1967: 235) mentioned a planorbid species Anisus (Gyraulus) filiaris (Gredler, 1885) from Eastern Siberian waterbodies. The drawings of the shells of A. filiaris, which were depicted by the authors (Starobogatov & Streletzkaja 1967: 235, figs. 29-30) almost definitely illustrate G. stroemi. Nine Planorbis (Gyraulus) strömi nov. sp.

Testa utrinque plana, medio impressiuscula, subtus paullo profundius, utrinque sequaliter dense et pulchre arcuatim transverse striata, nullo vestigio striarum spiralium, supra fusco-cornea, infra albido-virescens vel toto rufobrunnea; anfr. $4^{1}/_{2}$, forte regulariter accrescentes, primi sat convexi, ultimus latus sed aperturam versus regulariter arcuatus, parum dilatatus, depressus, utrinque snbæqualiter convexiusculus, medio obsolete angulatus, antice viz brevissime descendens; apertura perobliqua, rotundato-ovalis, marginibus callo tenui junctis, exteriore rotundate protracto, interiore arcuato. Diam. $7^{1}/_{2}$ —8, alt. 2 mm.

Norvegia (B. ESMARK), Fennia (ad Oulu et Nuottasaari Ostrobottniæ: MELA), Siberia.

Fig. 2 Faksimile of the original decription of *Planorbis* (*Gyraulus*) *stroemi* Westerlund, 1881.

years later Starobogatov & Budnikova (1976: 86) recorded G. stroemi under its proper name for the first time, indicating that it is not a synonym of G. filiaris, and since that time the species was accepted by other authors, too, e.g. Prozorova & Foster (1997: 155), Bogatov & Zatravkin (1990: 146) and Kruglov & Soldatenko (2000: 119). Thus Gyraulus stroemi is a well known species in Russia which is widely distributed and was overlooked by western European malacologists since its description by Westerlund in 1881. Meier-Brook (1964, 1983) did not consider this species, and Økland (1990: 220) as well as Kennard & Woodward (1926: 79) synonymised it with G. acronicus. But one of the depicted specimens (Økland 1990: 222, Fig. 6.71.B) is definitely G. stroemi with its type locality in Norway, thus this species could recently be found there and is still living in N-Europe.

ORIGINAL DESCRIPTION

The original lot (Fig. 1) contains two specimens, both with a diameter of 6.8 mm and a height of the last whorl of 1.5 mm.

Type locality The locus typicus is not given in

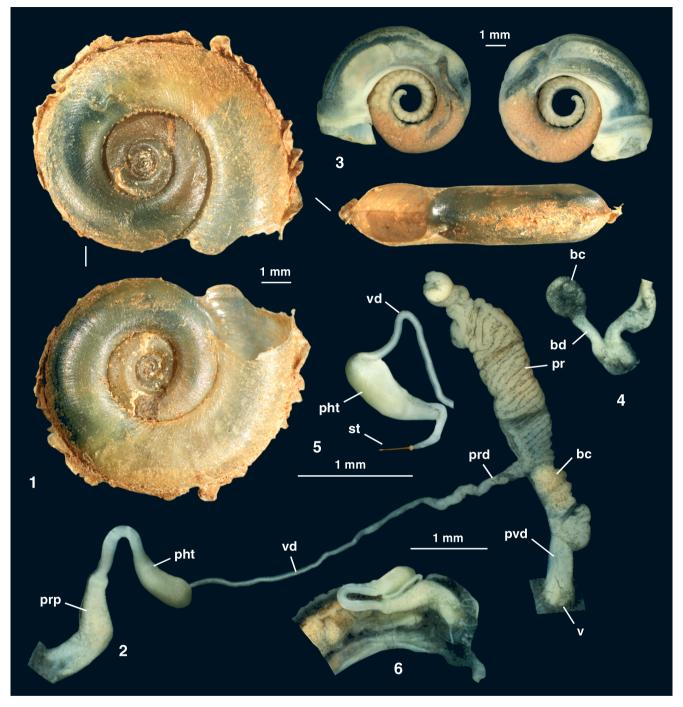


Fig. 3 *Gyraulus stroemi*, unnamed lake near Novoshumilovo village, Tomsk Region, Siberia (13.08.2006, leg M.V. Vinarski, A.V. Karimov). **1:** Shell, **2:** Copulatory organs, **3:** Mantle pigmentation, **4:** Bursa copulatrix, **5:** Stylet, **6:** Male copulatory organ *in situ*. – bc = bursa copulatrix, bd = bursa duct, pht = phallotheca, pr = prostata, prd = prostata duct, prp = praeputium, pvd = provaginal duct, st = stylet, vd = vas deferens, v = vagina.

the original description but Westerlund (1896: 120) mentioned for Norway the only sampling site in Norway "ad Eker (in Rökkebjergstjern)" (see Fig. 5, blue circle).

Characteristic shell features Periphery of the whorls is keeled, also in juveniles, the functional⁺

upper margin of the aperture is not deflected neither is the last whorl, the surface is finely radially striped, and no spiral striae are visible.

⁺ *Gyraulus* species are left coiled but the under side is the functional upper side of the snail. In the following description we refer to the functional sides.




Fig. 4 *Gyraulus acronicus*, River Pang, Pangbourne Berkshire, England (11.07.2001 leg. I. Killeen). **1:** Shell, **2:** Bursa copulatrix, **3:** Copulatory organs, **4:** Mantle pigmentation. – bc = bursa copulatrix, bd = bursa duct, pht = phallotheca, pr = prostata, prp = praeputium, vd = vas deferens.

The whorls are regularly rounded on both sides, the first whorls are deep on the upper side, the under side is slightly umbilicated. The maximum diameter is 9.0 mm, and the height of the last whorl 1.5 mm.

Animal The animal is light grey, the mantle pigmentation shows small distinct patterns (Fig. 3.3).

Anatomy The ratio of penis sheat : preputium is ca. 1.0 to 1.3, the prostate gland bears 27-35 diverticula (Fig. 3.2), the male copulatory organ *in situ* is folded once (Fig. 3.6), the prostate duct is long, the stylet is ca. 0.25 mm long (Fig. 3.5) with a thickening at the proximal end, the bursa is spherical with a thick bursa duct (Fig. 3.4).

DIFFERENTIAL DIAGNOSIS

This species can be confused with *Gyraulus acronicus*, which lives sympatrically with *G. stroemi* in

most parts of the subarctic region. The shell of *G. stroemi* is much larger (up to 9 mm vs. 7 mm), thicker (1.5 mm vs. 1.3 mm) with a keeled periphery, which is also present in the juveniles. In *G. acronicus* the whorls are rounded to angled. In *G. stroemi* fringes are very prominent and are there in specimens of all populations. In *G. acronicus* these fringes are less prominent and occur only in populations that live in waters with rich vegetation. The upper margin of the aperture is straight in *G. stroemi* and not deflected like in *G. acronicus*, and the last whorl is descended. *G. stroemi* never displays spiral striae like *G. acronicus*.

The mantle pigmentation is different (compare Fig. 3.3 and Fig. 4.4). The male copulatory organ in *G. stroemi* is only bent once, in contrast to *G. acronicus* in which it is doubly bent (Meier-Brook 1964: 237, Fig. 21). The bursa duct of *G. stroemi* is thicker than in *G. acronicus*.

G. acronicus has a wider distributional range, and *G. stroemi* is more common in the Arctic and Subarctic parts of Eurasia (see also zoogeographical considerations below).

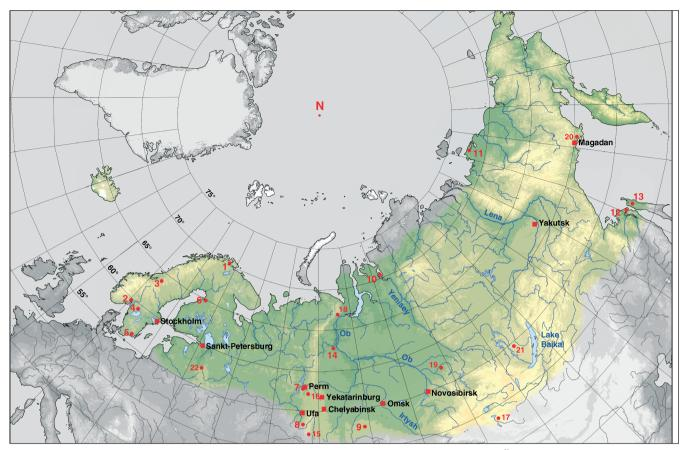


Fig. 5 The distribution of *Gyraulus stroemi* (Westerlund, 1881) in Eurasia. – Norway: 1:Östfinmarken (Johansen 1904), 2: Borrevatn, Vestfold (Økland 1990), Sweden: 3: Kall, Jämtland, 4: Karlstad, 5: Ronneby, Finland: 6: Oulu (Westerlund 1884: 51), Estonia: Wagula-See near Werro, Russia and Mongolia: 7: Perm, 8: Zlatoustovskaja, Orenburg, 9: Kazakhstan, Akmola region, 10: Jenissej (Johansen 1904), 11: Jana-Gebiet, 12: Nikolajewsk-na-Amure, 13: Sakhalin, 14: Beresowo town, 15: Guberlinskaja, 16: Kljuchi, 17: Mongolia, Khovd Aimak, 18: Tyumen Region, Vylposl channel in the Ob' River floodplain near Labytnangi, 19: Tomsk Region, waterbodies of the Chulym River near Tegul'det Settl, 20: Magadan, 21: Bulga River, 22: Seliger Lake. - Type locality (blue circle): Ekker in Rökkebjergstjern (Norway).

THE DISTRIBUTION OF GYRAULUS STROEMI

Between 1896 and 1898 Westerlund received 6 large parcels from Sankt-Petersburg (former Imperial Zoological Museum, now Zoological Institute of RAS, ZIN hereafter), which contained different continental molluscs for species determination. Göteborg samples of *Gyraulus stroemi* were sent to him in this period. For example, a lot collected near Guberlinskaja came in in 1896 and the one that was collected near Zlatoustowskaja in 1898 (12 of May), as could be read in the ZIN journal (M. Grebennikov, pers. comm.). These samples are still housed in the Natural History Museum Göteborg and could be studied by us. The first clue as to sampling sites we obtained

from Westerlund's collection: Norway (type

locality), Amur near mouth of the Ussuri River (1855, leg. Maack. det. Westerlund), Dauria, Sivakov (leg. Czekanowski, det. Westerlund), Dolgolach Iana Region, (16.07.1885. leg. Baron Toll, det. Westerlund), Guberlinskaja ("Bashkiria, Orenburg Gouvernement", northern part of Guberlinskie Mountains, bank of the Shajratla River, leg. Nazarov, det. Westerlund), Zlatoustovskaja (small swamps in the floodplain of the Sylva River, leg. Czekanowski), Beresowo, Nikolajewsk, and 1 lot from Karlstad, Sweden. In ZIN collection we found among others: Ronneby, Sweden (leg. et det. W.A. Lindholm), Norway (leg. Retowski, det. W.A. Lindholm), and Kall (Jemtland, Sweden, leg. Westerlund, det. Starobogatov (sic!)). The easternmost point where species were collected is the Sakhalin

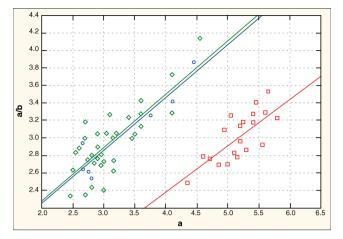


Fig. 6 Measurements of *G. acronicus* (blue: Bodensee, Germany, locus typicus; green: Kamyshlovka river near Omsk City, Siberia) and *G. stroemi* (red: Yarro-To Lake, Gydan Peninsula, Arctic Siberia). - a = diameter of the last whorl from aperture to periphery, b = height of the last whorl (see also Meier-Brook 1983: 4, Fig, 1 A and 46, Fig. 64). – The significance of the measurements were calculated by Student's test. For t-test q = a/b; q_{green} = 1.05 + 0.6a, t = 4.23, p = 0.0002; q_{red} = 0.26 + 0.53a, t = 3.413, p = 0.0029.

Island, it was collected in Mongolia as well (Tsalolikhin leg. 1978).

Other sampling sites could be located from citations in the literature and catalogues of some Russian museum collections: ZIN, Zoological Museum of the Institute of Plant and Animal Ecology (Yekaterinburg, see Khokhutkin & al. 2003), and Museum of Siberian Aquatic Molluscs, Omsk, and because *G. stroemi* is a common species in Siberia, we tried to find records that especially comprise the border of its distribution area. The records of G. stroemi, which are scattered among different Russian publications, ascertain us to believe that the species is distributed throughout the Asiatic part of Russia (Kruglov & Soldatenko 2000, Prozorova 2003) and some adjacent regions. Additionally it was recorded in the southern part of Russian Far Eastern (Primorye) (Bogatov & Zatravkin 1990 [1991]; Prozorova & Starobogatov 1997), Chukotka and adjacent areas (Starobogatov & Budnikova 1976), Northern Siberia from the Lower Ob's basin eastward to the Jana River basin (Dolgin 2001), Western Siberia (Karimov 2005), Yenisei drainage basin (Gundrizer 1984), Northern Kazakhstan (Vinarski et al. 2006a), Ilmeny State Reserve (Zatravkin 1980), Ural Region (Khokhutkin et al., 2003). In the European part of Russia, the distribution of *G. stroemi* is limited to its northern and central parts, including Kama, Vychegda, Mezen' and Pechora drainage basins (Leshko 1998; Leshko *et al.* 2001), Seliger Lake (Zatravkin 1981), Vyatka drainage basin (Shikhova 2004), and Volzhsko-Kamsky Reserve (Lyubarskaja *et al.* 2005). Taking all mentioned sampling sites into account, we can state that *Gyraulus stroemi* prefers the arctic and subarctic region of Eurasia, though it might be found in regions down to 50° N southward (Mongolia, Northern Kazakhstan).

DISCUSSION

By comparing the shells as well as the anatomy of G. stroemi and G. acronicus it is apparent that most of the features that are suitable to distinguish *Gyraulus* species from each other do not appear to be very pronounced. This is not unusual within the genus Gyraulus, e.g. between G. laevis (Alder, 1838) and G. parvus (Say, 1817) "The most consistent character state in *G. parvus* is the strikingly changing width of the vas deferens." (Meier-Brook 1983: 38). To exacerbate the situation, G. acronicus is defined as a species with a large morphological plasticity: e.g. the periphery of the whorls can be rounded or angled, the last whorl may be deflected or not, the number of prostate diverticula lies in a range of 20-39, etc. But in case of doubt one stable feature is sufficient to distinguish two taxa as being good species, because this shows their genetic distinctness. This means there is no gene flow between the species if they live sympatrically, thus fits in with the biological species definition.

Meier-Brook (1983: 46, fig. 64) pointed out the differences in the shell shape between Gyraulus acronicus from W-Europe and G. borealis (Lovén, 1875) from the subarctic region of Russia. Meier-Brook (1983: 46) wrote: "It cannot be overlooked that G. borealis is persistently different in shell characters from the temperate European forms of G. acronicus". We borrowed materials of G. borealis from the Museum Stockholm and could study the anatomy, which has previously been done by Meier-Brook in 1977. We agree with him on the conclusion that these lots contained G. acronicus. The materials from the subarctic waterbodies that Meier-Brook used in his studies of 1983 (p. 46, fig. 64, regression lines 4-8) for measurements were possibly Gyraulus stroemi. Our measurements (Fig. 6) on samples of G. stro-

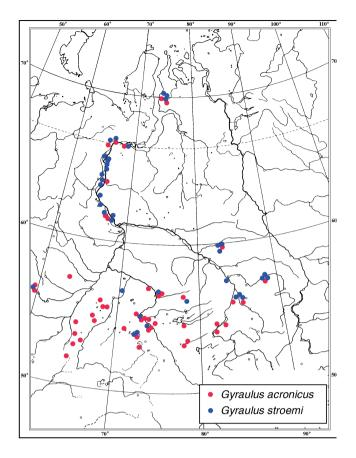


Fig. 7 The distribution of *G. acronicus* and *G. stroemi* in W-Siberia. The map is based on the electronic catalogue of the Museum of Siberian Aquatic Molluscs, Omsk.

emi led to results that are in good agreement with to those of Meier-Brook (1983: 46, Fig. 64).

From the zoogeographical point of view, the species under discussion have somewhat similar, but not wholly overlaping ranges. Likewise, G. stroemi seems to be absent in Central and Southern Europe, where G. acronicus dwells (i.e. in Ukraine, see Stadnichenko 1990; in European Russia, see Starobogatov et al. 2004). We cannot examine the Ložek's (1948) indication of G. stroemi in the former Czechoslovakia, however, there are some reasons to suppose that Ložek had an angled form of G. acronicus in his hands (L. Dvořák & M. Horsák, pers. communication). Quite to the contrary, in Beringia and easternmost parts of Asiatic Russia (Russian Far Eastern) G. acronicus is absent, whereas G. stroemi lives there (Bogatov & Zatravkin 1990; Prozorova & Foster 1997). Starobogatov et al. (2004) state that the eastern boundary of G. acronicus range lies in the Nizhnaja Tunguska River basin. Indeed, in July of 2003 numerous specimens of this species have been found by the junior author in the Nizhnaja Tunguska River and adjacent waterbodies, and, moreover, representatives of this species were found 40 km to the east, in waterbodies in the vicinity of Kirensk Town (situated within the Lena River basin). Presumably, it is the easternmost locality of *G. acronicus* known to the date.

Though in some parts of Eurasia the two species live sympatrically, *G. stroemi* seems to be more numerous and common in the North. Most findings of this species in Western Siberia were made in the northern part of the region, whereas *G. acronicus* is more common in the southern parts of Western Siberia (Fig. 7).

This zoogeographical consideration provides an additional, although indirect, evidence for accepting G. stroemi as being a good species distinct from G. acronicus. Following the Starobogatov & Streletzkaja (1967) we can suggest that G. stroemi is a member of a group of Palaearctic freshwater mollusks with a peculiar North European-Siberian type of distribution that covers Scandinavia (and sometimes Baltic countries and even alpine parts of Central Europe), the northern part of European Russia and Asiatic part of the Palaearctic. This is similar to another snail species, the prosobranch Valvata sibirica (Middendorff, 1851) which lives in Scandinavia and all Northern Russia eastward to Beringia, and also occurs in the Pleistocene deposits of Germany (Glöer 2002; Starobogatov et al. 2004).

ACKNOWLEDGEMENTS

We like to express our thanks to Maxim Grebennikov (Institute of Plant and Animal Ecology (RAS), Yekaterinburg), who helped us to identify cryptic sampling sites of *G. stroemi*, Ted von Proschwitz, Torsten Nordander (Natural History Museum Göteborg), and Karin Sindemark - Kronestedt (Museum of Natural History Stockholm) for lending us materials of Westerlund's collection. We acknowledge Dr A.M. Adam (Government of Tomsk Region), who provided to M.V. Vinarski an opportunity to collect snails in some remote sites of Tomsk Region, as well as David Walker (Hamburg) for looking over the English.

References

- ANDERSON R 2005 An annotated list of the nonmarine Mollusca of Britain and Ireland. *Journal of Conchology* 38: 607-637.
- BANK R 2007 Fauna Europaea: Mollusca. *Fauna Europaea*. (http://www.faunaeur.org, 28.10.2007).
- BOGATOV V.V & ZATRAVKIN M.N 1990 [1991] Gastropods of fresh- and brakishwaters of the Far East of the USSR. Vladivostok: Far Eastern branch of the Soviet Academy of Science, 179 pp. [in Russian]
- DOLGIN V.N 2001 Freshwater mollusks of the Arctic and Sub-Arctic parts of Siberia. Unpublished DrSci Thesis. Tomsk State University, 423 pp. [in Russian]
- EHRMANN P 1933 Mollusca. In: Brohmer, Ehrmann & Ulmer: Die Tierwelt Mitteleuropas 2. 264 pp., 13 pl.
- FALKNER G, BANK R.A & PROSCHWITZ T VON 2001 CLECOM-Project. Check-list of the non-marine molluscan species-group taxa of the states of northern, Atlantic and Central Europe (CLECOM I). *Heldia* 4 (1/2): 1-76.
- GEYER D 1927 Unsere Land- und Süsswasser-Mollusken. Einführung in die Molluskenfauna Deutschlands. 3rd ed., XI + 224 pp., 33 pl.
- GLÖER P 2002 Die Süßwassergastropoden Nord- und Mitteleuropas. Die Tierwelt Deutschlands 73: 327 pp.
- GLÖER P & MEIER-BROOK C 2003 Süßwassermollusken. 13. Aufl., 134 pp.
- GUNDRIZER V.A 1984. Freshwater molluscs of Middle Siberia, its significance in the production of waterbodies. *Biologicheskije resursy vnutrennikh vodoemov Sibiri i Dal'nego Vostoka*: 164–175. [in Russian].
- HUBENDICK B 1947: Die Verbreitungsverhältnisse der limnischen Gastropoden in Südschweden. Zoologiska Bidrag fran Uppsala 24: 419- 559.
- JOHANSEN A.C 1904 Om den fossile kvartaere Molluskenfauna i Danmark og dens Relationer til Forandringer i Klimaet. Land- og Ferskvandsmolluskfaunen. 136 pp. + 1 plate.
- KARIMOV A.V 2005 The fauna and distribution of freshwater snails of the families Bulinidae and Planorbidae in Western Siberia waterbodies. Unpublished PhD Thesis. Omsk State Pedagogical University, 180 pp. [in Russian]
- KENNARD A.S & WOODWARD B.B 1926: Synonymy of the British non-marine Mollusca. xxiv + 447 pp.
- KERNEY M 1999 Atlas of the land and freshwater molluscs of Britain and Ireland. 261 pp.
- KHOKHUTKIN I.M., EROKHIN N.G. & GREBENNIKOV M.E. 2003. Molluscs: Biodiversity and ecology. – in: Dobrinsky L.N. (ed.). Catalogues of collections of the Zoological Museum of the Institute of Plant and Animal Ecology, Uralian branch of RAS. Yekaterinburg. 1-235 p. [in Russian]
- KILLEEN IJ 1992 The land and freshwater molluscs of Suffolk. Suffolk Naturalists' Society 171 pp.
- KRAUSP C 1934 Beitrag zur Estländischen Molluskenfauna. Archiv für Molluskenkunde 68: 16-61.

- KRUGLOV ND, SOLDATENKO EV, 2000. New data on species of the subgenus *Gyraulus* of the genus *Anisus* of the European part of Russia and adjacent regions (Gastropoda, Pulmonata). *Ruthenica* **10**(2): 113-120. [in Russian]
- LESHKO Yu V 1998. Molluscs. *Fauna Evropejskogo Severo-Vostoka Rossii*. SPb: Nauka **5**(1): 1–168. [in Russian]
- LESHKO Yu V, SHADRIN N Yu & PAN'KOV NN 2001 The fauna and zoogeographical characteristics of freshwater molluscs of Western Urals and Timan. *Fauna i ekologiya bespozvonochnykh zhivotnykh evropejskogo severo-vostoka Rossii*. Syktyvkar: 152–163. [in Russian]
- LOŽEK V 1948 Prodromus cěských měkkýšů. *Přiroda a věda* **3**. 177 pp. 12 pl.
- LYUBARSKAJA OD, SABIROV RM & GALIMOVA DN 2005 Mollusks of the waterbodies of the Volzhsko-Kamsky Reserve and their parasitological significance. *Trudy Volzhsko-Kamskogo gosudarstvennogo prirodnogo zapovednika*. Kazan' 6: 71-96. [in Russian].
- MEIER-BROOK C 1964 *Gyraulus acronicus* und *G. ross*maessleri, ein anatomischer Vergleich (Panorbidae). *Archiv für Molluskenkunde* **93**: 233-242.
- MEIER-BROOK C 1983 Taxonomic studies on *Gyraulus* (Gastropoda: Planorbidae). *Malacologia* 24: 1-113.
- MENZEL H 1910 Klimaänderung und Binnenmollusken im nördlichen Deutschland seit der letzten Eiszeit. Zeitschrift der Deutschen Gesellschaft für Geowissenschaften **62**: 199-267.
- ØKLAND J 1990 Lakes and snails. Environment and Gastropoda in 1.500 Norwegian lakes, ponds and rivers. 516 pp.
- PROZOROVA LÂ 2003 Taxonomic structure and species composition of the genus *Anisus* Studer (Gastropoda, Planorbidae) in the fauna of Russia. *Bulletin of the Far Eastern Malacological Society* 7: 99-115. [in Russian]
- PROZOROVA LA & FOSTER NR 1997 Specific content of the Beringian freshwater malacofauna. *Heldia* 4(Sonderheft 5): 153-156.
- PROZOROVA LA & STAROBOGATOV Ya I 1997 New species of the subgenus *Gyraulus* of the genus *Anisus* and *Gyraulus*-similar forms from Asiatic Russia (with notes on the classification of the genera *Anisus* and *Choanomphalus*) (Gastropoda Planorbidae). *Ruthenica* 7: 39-50.
- PROZOROVA LA & STAROBOGATOV Ya I 1998 The subgenus *Gyraulus* (Pulmonata, Planorbidae) in the southern part of the Russian Far East. *Ruthenica* **8**(1): 55-58. [in Russian]
- Schlesch H 1942 Die Land- und Süßwassermollusken Lettlands. *Korrespondenzblatt des Naturforscher-Vereins zu Riga* 64: 246-360.
- SHIKHOVA TG 2004 The malacofauna of the Vyatka drainage basin and the Vyatka-Dvina watershed area. Abstract of an unpublished PhD Thesis. SPb: Zoological Institute, 26 pp. [in Russian].
- Zoological Institute, 26 pp. [in Russian]. STADNICHENKO AP 1990 Lymnaeiformes (physids, planorbids, bulinids)] – in: V.I MONCHENKO (ed.). *Fauna Ukrainy*, Naukova Dumka Publ. House, Kiev

29(4): 1-292. [in Russian]

- STAROBOGATOV YA I, BOGATOV VV, PROZOROVA LA, SAENKO EM 2004 Molljuski. – In: TSALOLIKHIN S.J. (ed.). Key to Freshwater Invertebrates of Russia and Adjacent Lands 6: 6-492. [in Russian].
- STAROBOGATOV YA I & BUDNIKOVA LA 1976 To the fauna of freshwater gastropod mollusks of the extreme Norrth-East of the USSR. *Presnovodnaja fauna Chukotskogo poluostrova* [Freshwater fauna of the Chukchi Peninsula]. Vladivostok: 72-88. [in Russian]
- STAROBOGATOV YA I & STRELETZKAJA EA 1967 Species composition and zoogeographical characterization of the freshwater malacofauna of Eastern Siberia and north of Far East. *Proceedings of the Zoological Institute of the Soviet Academy of Sciences* **42**: 221-268.
- VINARSKI MV, KARIMOV AV & ANDREEVA SI 2006 Does *Gyraulus rossmaessleri* (Gastropoda: Planorbidae) inhabit Siberia? *Malakologische Abhandlungen* **24**: 65-76.
- VINARSKI MV, LAZUTKINA EA & KARIMOV AV 2006a To the fauna of gastropods (Mollusca, Gastropoda) of the Borovskaja lake system (Northern Kazakshtan).

Sibirskij ekologicheskij zhurnal **5**: 603-610. [in Russian]

- WESTERLUND CA 1881 För Skandinaviens Fauna nya Land- och Sötvatten Mollusker. Öfversigt af Kongl. Vetenskaps-Akademiens Förhandlingar 1881 4: 35-69.
- WESTERLUND CA 1884 Sveriges, Norges, Danmarks och Finlands Land- och Sötvatten-Mollusker. Exkursionsfauna. xvi + 76 pp.
- WESTERLUND CA 1885 Fauna der in der Paläarktischen Region lebenden Binnenconchylien. V. Succinidae, Auriculidae, Limnaeidae, Cyclostomidae & Hydrocaenidae. 135 pp.14 pp. register.
- WESTERLUND CA 1897 Synopsis Molluscorum extramarinorum Scandinaviae (Sveciae, Norvegiae, Daniae & Fenniae). *Acta Societatis pro Fauna et Flora Fennica* **13**(7): 1-238.
- ZATRAVKIN MN 1980 The hydromalacofauna of the Ilmeny Reserve (Southern Urals). *Zoologicheskij Zhurnal* **59**(3): 452-455. [in Russian]
- ZATRAVKIN MN 1981 Mollusks of the Upper Volga and Seliger Lake. *Zoologicheskij Zhurnal* **60**(12). [in Russian]
- ZHADIN VI 1933 *Presnovodnyje molljuski SSSR*. 232 pp. [in Russian]

726 P Glöer & MV Vinarski